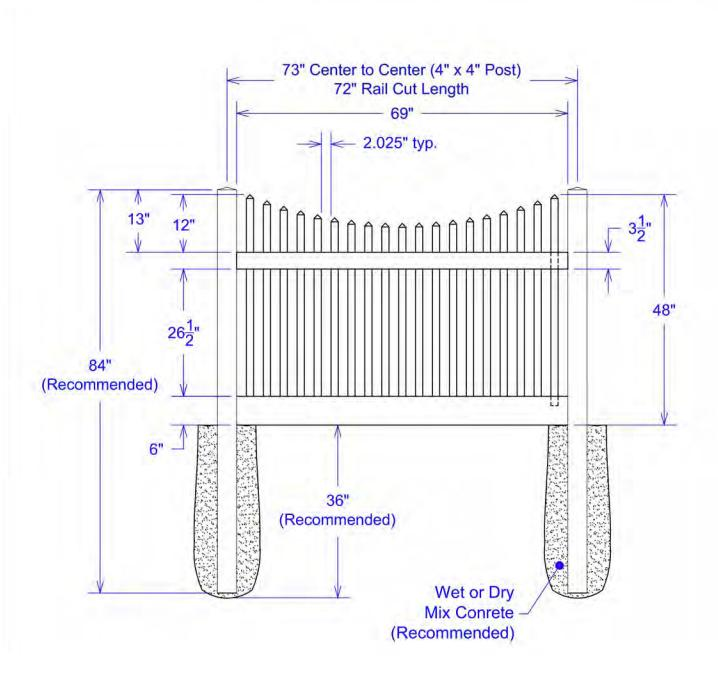


	Material per 6' section.								
Qty	Item	Dimension	Qty	Item					
1	Rail	2" x 3-1/2" x 72"	2	Picke					
1	Rail	2" x 6" x 72"	2	Picke					
1	J-Channel	1-3/4" x 1-3/4" x 72"	2	Picke					
19	Picket Caps	1-1/2" x 1-1/2"	2	Picke					
1	Picket	1-1/2" x 1-1/2" x 25-1/8"	2	Picke					
2	Pickets	1-1/2" x 1-1/2" x 25-1/4"	2	Picke					
2	Pickets	1-1/2" x 1-1/2" x 25-7/16"	2	Picke					

Qty	Item	Dimension						
2	Pickets	1-1/2" x 1-1/2" x 25-13/16"						
2	Pickets	1-1/2" x 1-1/2" x 26-5/16"						
2	Pickets	1-1/2" x 1-1/2" x 26-15/16"						
2	Pickets	1-1/2" x 1-1/2" x 27-3/4"						
2	Pickets	1-1/2" x 1-1/2" x 28-3/4"						
2	Pickets	1-1/2" x 1-1/2" x 29-7/8"						
2	Pickets	1-1/2" x 1-1/2" x 31-1/8"						



Classic Scalloped with 2" x 6" Bottom Rail 3' x 6' Section

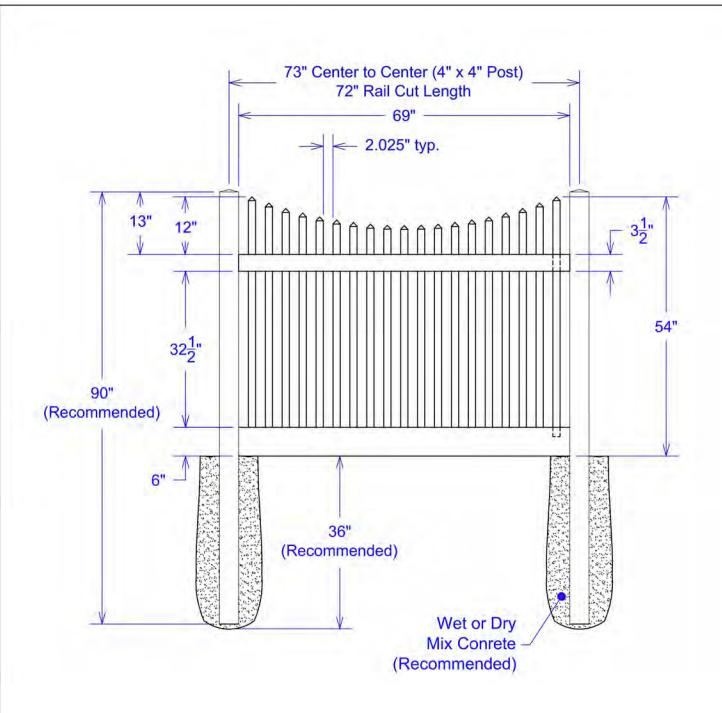


	Material per 6' section.							
Qty	Item	Dimension	Qty	Item				
1	Rail	2" x 3-1/2" x 72"	2	Picke				
1	Rail	2" x 6" x 72"	2	Picke				
1	J-Channel	1-3/4" x 1-3/4" x 72"	2	Picke				
19	Picket Caps	1-1/2" x 1-1/2"	2	Picke				
1	Picket	1-1/2" x 1-1/2" x 37-1/8"	2	Picke				
2	Pickets	1-1/2" x 1-1/2" x 37-1/4"	2	Picke				
2	Pickets	1-1/2" x 1-1/2" x 37-7/16"	2	Picke				

Qty	Item	Dimension						
2	Pickets	1-1/2" x 1-1/2" x 37-13/16"						
2	Pickets	1-1/2" x 1-1/2" x 38-5/16"						
2	Pickets	1-1/2" x 1-1/2" x 38-15/16"						
2	Pickets	1-1/2" x 1-1/2" x 39-3/4"						
2	Pickets	1-1/2" x 1-1/2" x 40-3/4"						
2	Pickets	1-1/2" x 1-1/2" x 41-7/8"						
2	Pickets	1-1/2" x 1-1/2" x 43-1/8"						



Classic Scalloped with 2" x 6" Bottom Rail 4' x 6' Section

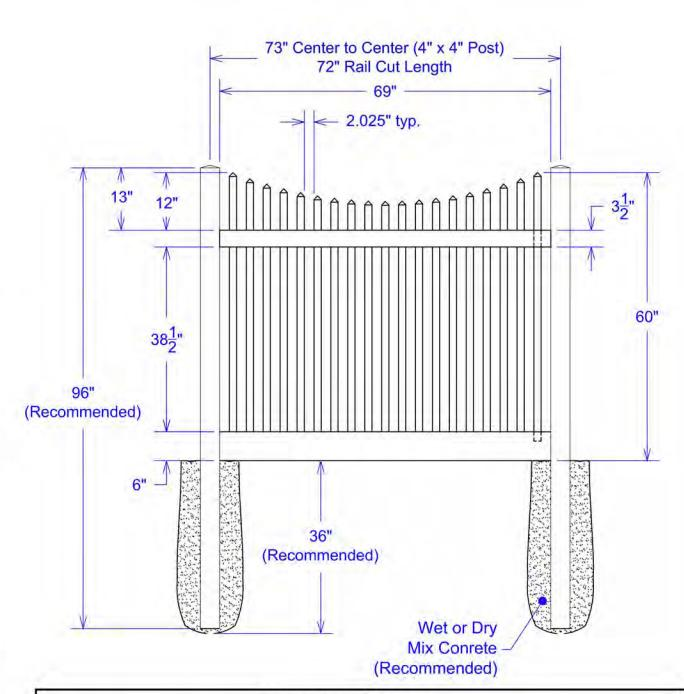


	Material per 6' section.							
Qty	Item	Dimension	C	Qty	Item			
1	Rail	2" x 3-1/2" x 72"		2	Picke			
1	Rail	2" x 6" x 72"		2	Picke			
1	J-Channel	1-3/4" x 1-3/4" x 72"		2	Picke			
19	Picket Caps	1-1/2" x 1-1/2"		2	Picke			
1	Picket	1-1/2" x 1-1/2" x 43-1/8"		2	Picke			
2	Pickets	1-1/2" x 1-1/2" x 43-1/4"	1	2	Picke			
2	Pickets	1-1/2" x 1-1/2" x 43-7/16"		2	Picke			
	FICKEIS	1-1/2 X 1-1/2 X 43-1/10		2	•			

Qty	Item	Dimension						
2	Pickets	1-1/2" x 1-1/2" x 43-13/16"						
2	Pickets	1-1/2" x 1-1/2" x 44-5/16"						
2	Pickets	1-1/2" x 1-1/2" x 44-15/16"						
2	Pickets	1-1/2" x 1-1/2" x 45-3/4"						
2	Pickets	1-1/2" x 1-1/2" x 46-3/4"						
2	Pickets	1-1/2" x 1-1/2" x 47-7/8"						
2	Pickets	1-1/2" x 1-1/2" x 49-1/8"						



Classic Scalloped with 2" x 6" Bottom Rail 4½' x 6' Section

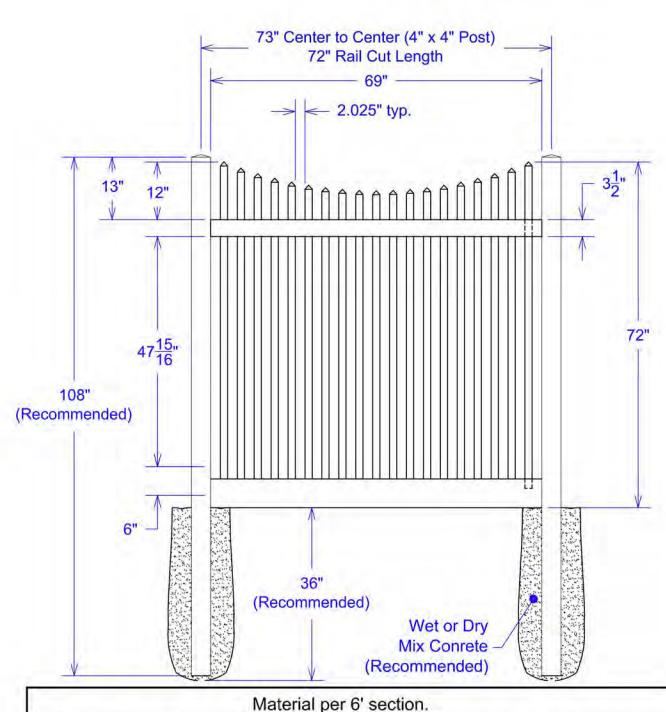


		Material per	6' sec	tion.
Qty	Item	Dimension	Qty	Item
1	Rail	2" x 3-1/2" x 72"	2	Picke
1	Rail	2" x 6" x 72"	2	Picke
1	J-Channel	1-3/4" x 1-3/4" x 72"	2	Picke
19	Picket Caps	1-1/2" x 1-1/2"	2	Picke
1	Picket	1-1/2" x 1-1/2" x 49-1/8"	2	Picke
2	Pickets	1-1/2" x 1-1/2" x 49-1/4"	2	Picke
2	Pickets	1-1/2" x 1-1/2" x 49-7/16"	2	Picke

Qty	Item	Dimension
2	Pickets	1-1/2" x 1-1/2" x 49-13/16"
2	Pickets	1-1/2" x 1-1/2" x 50-5/16"
2	Pickets	1-1/2" x 1-1/2" x 50-15/16"
2	Pickets	1-1/2" x 1-1/2" x 51-3/4"
2	Pickets	1-1/2" x 1-1/2" x 52-3/4"
2	Pickets	1-1/2" x 1-1/2" x 53-7/8"
2	Pickets	1-1/2" x 1-1/2" x 55-1/8"



Classic Scalloped with 2" x 6" Bottom Rail 5' x 6' Section

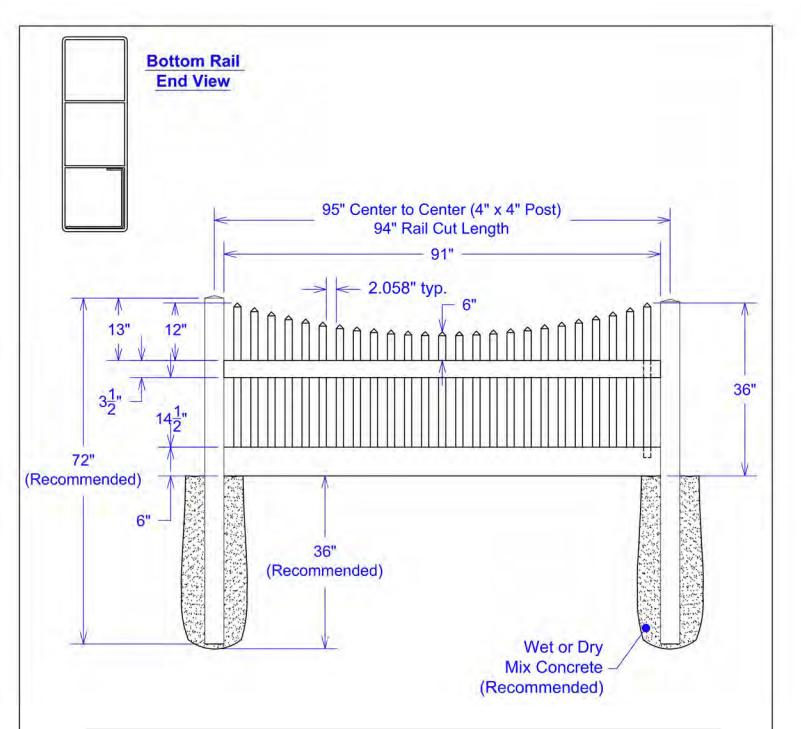


		Material pe
Qty	Item	Dimension
1	Rail	2" x 3-1/2" x 72"
1	Rail	2" x 6" x 72"
1	J-Channel	1-3/4" x 1-3/4" x 72"
19	Picket Caps	1-1/2" x 1-1/2"
1	Picket	1-1/2" x 1-1/2" x 61-1/8"
2	Pickets	1-1/2" x 1-1/2" x 61-1/4"
2	Pickets	1-1/2" x 1-1/2" x 61-7/16"

Qty	Item	Dimension
2	Pickets	1-1/2" x 1-1/2" x 61-13/16"
2	Pickets	1-1/2" x 1-1/2" x 62-5/16"
2	Pickets	1-1/2" x 1-1/2" x 62-15/16"
2	Pickets	1-1/2" x 1-1/2" x 63-3/4"
2	Pickets	1-1/2" x 1-1/2" x 64-3/4"
2	Pickets	1-1/2" x 1-1/2" x 65-7/8"
2	Pickets	1-1/2" x 1-1/2" x 67-1/8"



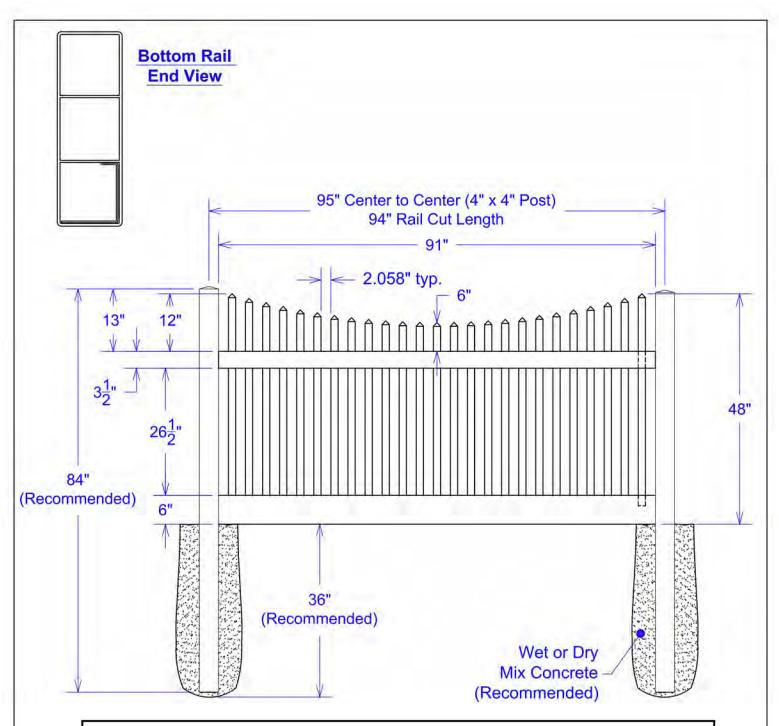
Classic Scalloped with 2" x 6" Bottom Rail 6' x 6' Section Scale: NTS Date: 04/27/01



	Material per 8' section.						
Qty	Item	Dimension	Qty	Item	Dimension		
1	Rail	2" x 3-1/2" x 94"	2	Pickets	1-1/2" x 1-1/2" x 27-3/16"		
1	Rail	2" x 6" x 94"	2	Pickets	1-1/2" x 1-1/2" x 26-5/8"		
1	J-Channel	1-3/4" x 1-3/4" x 94"	2	Pickets	1-1/2" x 1-1/2" x 26-3/16"		
25	Picket Caps	1-1/2" x 1-1/2"	2	Pickets	1-1/2" x 1-1/2" x 25-13/16"		
2	Pickets	1-1/2" x 1-1/2" x 31-1/8"	2	Pickets	1-1/2" x 1-1/2" x 25-1/2"		
2	Pickets	1-1/2" x 1-1/2" x 30-3/16"	2	Pickets	1-1/2" x 1-1/2" x 25-5/16"		
2	Pickets	1-1/2" x 1-1/2" x 29-5/16"	2	Pickets	1-1/2" x 1-1/2" x 25-3/16"		
2	Pickets	1-1/2" x 1-1/2" x 28-1/2"	1	Pickets	1-1/2" x 1-1/2" x 25-1/8"		
2	Pickets	1-1/2" x 1-1/2" x 27-13/16"					



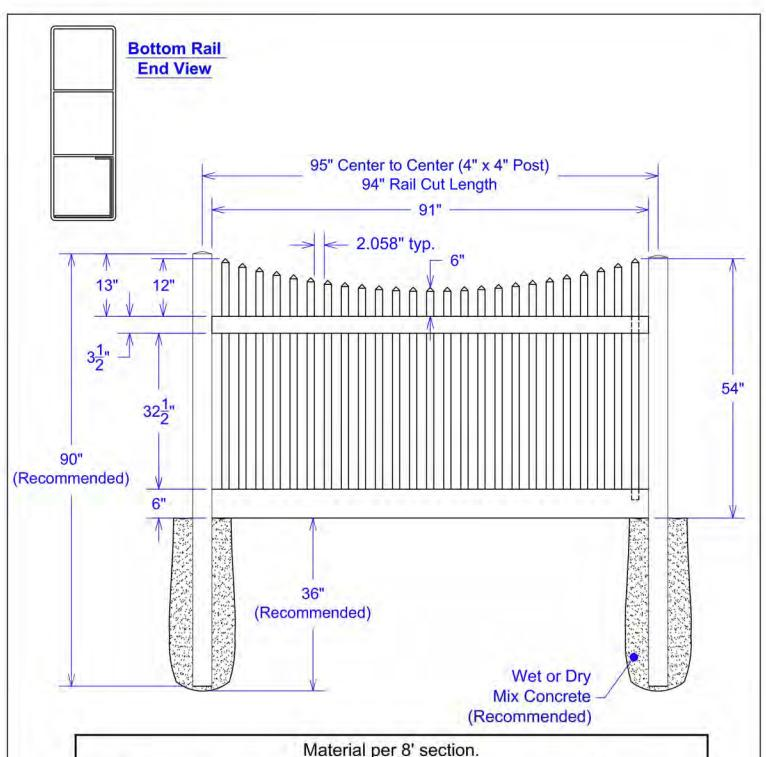
Classic Scalloped with 2" x 6" Bottom Rail 3' x 8' Section



	Material per 8' section.							
Qty	Item	Dimension	Qty	Item	Dimension			
1	Rail	2" x 3-1/2" x 94"	2	Pickets	1-1/2" x 1-1/2" x 39-3/16"			
1	Rail	2" x 6" x 94"	2	Pickets	1-1/2" x 1-1/2" x 38-5/8"			
1	J-Channel	1-3/4" x 1-3/4" x 94"	2	Pickets	1-1/2" x 1-1/2" x 38-3/16"			
25	Picket Caps	1-1/2" x 1-1/2"	2	Pickets	1-1/2" x 1-1/2" x 37-13/16"			
2	Pickets	1-1/2" x 1-1/2" x 43-1/8"	2	Pickets	1-1/2" x 1-1/2" x 37-1/2"			
2	Pickets	1-1/2" x 1-1/2" x 42-3/16"	2	Pickets	1-1/2" x 1-1/2" x 37-5/16"			
2	Pickets	1-1/2" x 1-1/2" x 41-5/16"	2	Pickets	1-1/2" x 1-1/2" x 37-3/16"			
2	Pickets	1-1/2" x 1-1/2" x 40-1/2"	1	Pickets	1-1/2" x 1-1/2" x 37-1/8"			
2	Pickets	1-1/2" x 1-1/2" x 39-13/16"						



Classic Scalloped
with 2" x 6"
Bottom Rail
4' x 8' Section



		Material pe	
Qty	Item	Dimension	
1	Rail	2" x 3-1/2" x 94"	
1	Rail	2" x 6" x 94"	
1	J-Channel	1-3/4" x 1-3/4" x 94"	
25	Picket Caps	1-1/2" x 1-1/2"	
2	Pickets	1-1/2" x 1-1/2" x 49-1/8"	
2	Pickets	1-1/2" x 1-1/2" x 48-3/16"	
2	Pickets	1-1/2" x 1-1/2" x 47-5/16"	
2	Pickets	1-1/2" x 1-1/2" x 46-1/2"	
2	Pickets	1-1/2" x 1-1/2" x 45-13/16"	

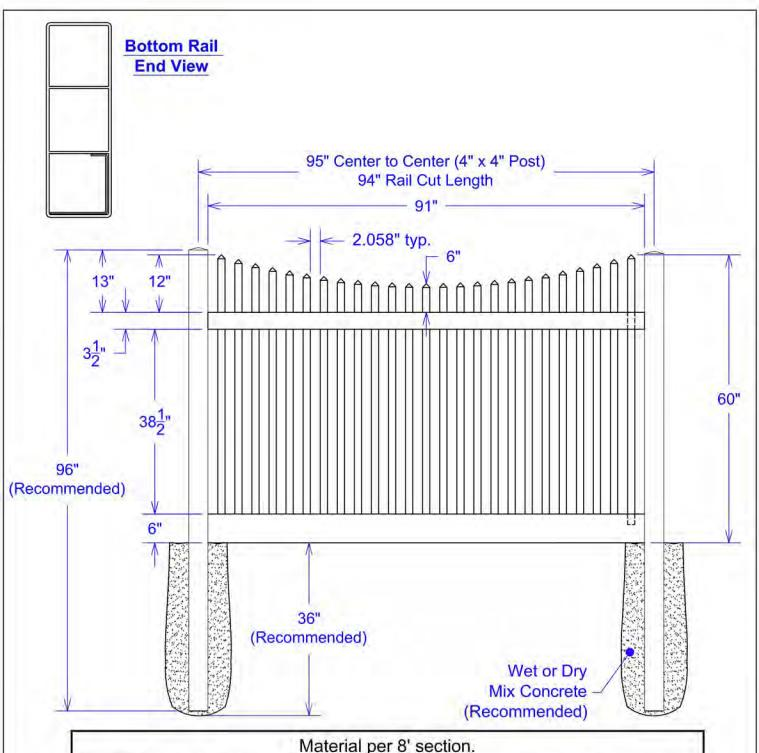
Qty	Item	Dimension
2	Pickets	1-1/2" x 1-1/2" x 45-3/16"
2	Pickets	1-1/2" x 1-1/2" x 44-5/8"
2	Pickets	1-1/2" x 1-1/2" x 44-3/16"
2	Pickets	1-1/2" x 1-1/2" x 43-13/16"
2	Pickets	1-1/2" x 1-1/2" x 43-1/2"
2	Pickets	1-1/2" x 1-1/2" x 43-5/16"
2	Pickets	1-1/2" x 1-1/2" x 43-3/16"
1	Pickets	1-1/2" x 1-1/2" x 43-1/8"



CAPITAL RAILING

Aluminum & Vinyl Solutions

Classic Scalloped with 2" x 6" Bottom Rail 4½' x 8' Section



		Material pe
Qty	Item	Dimension
1	Rail	2" x 3-1/2" x 94"
1	Rail	2" x 6" x 94"
1	J-Channel	1-3/4" x 1-3/4" x 94"
25	Picket Caps	1-1/2" x 1-1/2"
2	Pickets	1-1/2" x 1-1/2" x 55-1/8"
2	Pickets	1-1/2" x 1-1/2" x 54-3/16"
2	Pickets	1-1/2" x 1-1/2" x 53-5/16"
2	Pickets	1-1/2" x 1-1/2" x 52-1/2"
2	Pickets	1-1/2" x 1-1/2" x 51-13/16"

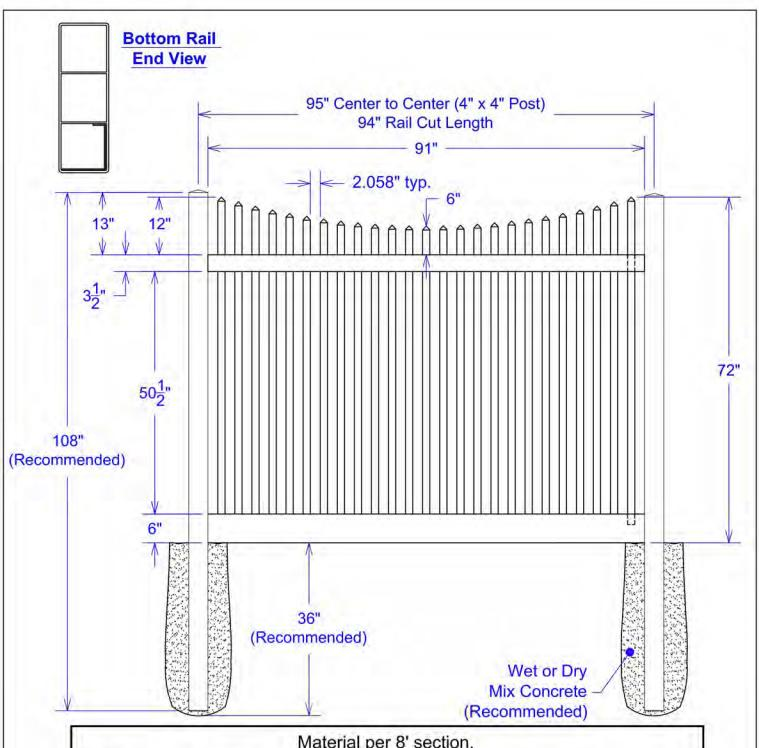
Qty	Item	Dimension
2	Pickets	1-1/2" x 1-1/2" x 51-3/16"
2	Pickets	1-1/2" x 1-1/2" x 50-5/8"
2	Pickets	1-1/2" x 1-1/2" x 50-3/16"
2	Pickets	1-1/2" x 1-1/2" x 49-13/16'
2	Pickets	1-1/2" x 1-1/2" x 49-1/2"
2	Pickets	1-1/2" x 1-1/2" x 49-5/16"
2	Pickets	1-1/2" x 1-1/2" x 49-3/16"
1	Pickets	1-1/2" x 1-1/2" x 49-1/8"



CAPITAL RAILING

Aluminum & Vinyl Solutions

Classic Scalloped with 2" x 6" Bottom Rail 5' x 8' Section



		Material pe	
Qty	Item	Dimension	
1	Rail	2" x 3-1/2" x 94"	
1	Rail	2" x 6" x 94"	
1	J-Channel	1-3/4" x 1-3/4" x 94"	
25	Picket Caps	1-1/2" x 1-1/2"	
2	Pickets	1-1/2" x 1-1/2" x 67-1/8"	
2	Pickets	1-1/2" x 1-1/2" x 66-3/16"	
2	Pickets	1-1/2" x 1-1/2" x 65-5/16"	
2	Pickets	1-1/2" x 1-1/2" x 64-1/2"	
2	Pickets	1-1/2" x 1-1/2" x 63-13/16"	

Qty	Item	Dimension
2	Pickets	1-1/2" x 1-1/2" x 63-3/16"
2	Pickets	1-1/2" x 1-1/2" x 62-5/8"
2	Pickets	1-1/2" x 1-1/2" x 62-3/16"
2	Pickets	1-1/2" x 1-1/2" x 61-13/16"
2	Pickets	1-1/2" x 1-1/2" x 61-1/2"
2	Pickets	1-1/2" x 1-1/2" x 61-5/16"
2	Pickets	1-1/2" x 1-1/2" x 61-3/16"
1	Pickets	1-1/2" x 1-1/2" x 61-1/8"



CAPITAL RAILING

Aluminum & Vinyl Solutions

Classic Scalloped with 2" x 6" Bottom Rail 6' x 8' Section

Scale: NTS Date: 5/03/01